

TF3.5F Standard Compressor R134a 115V 60Hz

General

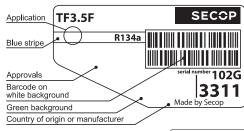
Code number (pre-assembled RSIR start equipment)	102G3311
Approvals	UL984
Compressors on pallet	100

Application

Application	LBP				
Frequency	Hz	50	60		
Evaporating temperature	°F	_	-31 to 14		
Voltage range	V	_	95 - 135		
Max. condensing temperature continuous (short)	°F	_	140 (158)		
Max. winding temperature continuous (short)	°F	_	257 (257)		

Cooling requirements

Frequency	Hz		50			60	
Application		LBP	MBP	HBP	LBP	MBP	HBP
90°F		_	_	_	S	_	_
100°F		_	_	_	S	_	_
110°F		_	_	_	S	_	_
Remarks on application:		•					



SECOP TF3.5F 115V-60Hz 1PH consus THERMALLY PROTECTED Approval mark

= Static cooling normally sufficient

О = Oil cooling

= Fan cooling 1.5 m/s (compressor compartment temperature equal to ambient temperature)

F₂ = Fan cooling 3.0 m/s necessary

SG = Suction gas cooling normally sufficent

= not applicable in this area

Motor

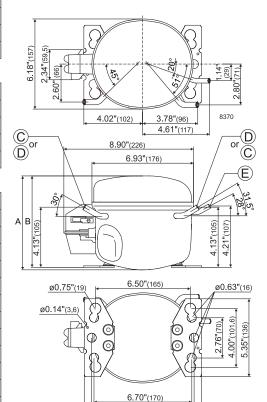
Motor type	RS	SIR	
LRA (rated after 4 sec. UL984), HST LST	Α	_	18.9
Cut in Current, HST LST	Α	_	18.9
Resistance, main start winding (77°F)	Ω	3.8	7.8

Design

Displacement	cu.in	0.22
Oil quantity (type)	fl.oz.	6.1 (polyolester)
Maximum refrigerant charge	OZ.	14.0
Free gas volume in compressor	fl.oz.	60.6
Weight without electrical equipment	lbs.	16.5

Dimensions

Dimensions			
Height	inch	Α	6.81
		В	6.65
		В1	_
		B2	_
Suction connector	location, I.D. in. angle	С	0.252-0.259 30°
	material comment		Copper Rubber plug
Process connector	location, I.D. in. angle	D	0.252-0.259 31.5°
	material comment		Copper Rubber plug
Discharge connector	location, I.D. in. angle	Е	0.202-0.205 28°
	material comment		Copper Rubber plug
Oil cooler connector	location, I.D. in. angle	F	_
	material comment		_
Remarks:			



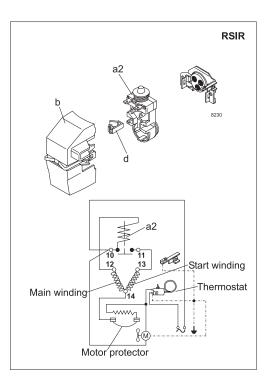
7.01"(178) 8.03"(204)

ASHRAE LBP 115V, 60Hz, static cooling

Evap. temp. in °F	-49	-40	-30	-20	-13	-10	0	10	14	20	30	40	41	45	50	59	68
Capacity in BTU/h			133	205	270	303	426	581	651								
Power cons. in W			66	79	89	93	108	123	129								
Current cons. in A			1.55	1.60	1.64	1.66	1.73	1.82	1.86								
EER in BTU/Wh			2.03	2.59	3.04	3.25	3.96	4.73	5.03								

EN 12900 Household (CECOMAF) 115V, 60Hz, static cooling

Evap. temp. in °F	-49	-40	-30	-20	-13	-10	0	10	14	20	30	40	41	45	50	59	68
Capacity in W			32	49	64	72	101	138	155								
Power cons. in W			66	79	89	93	108	123	129								
Current cons. in A			1.55	1.60	1.64	1.66	1.73	1.82	1.86								
COP in W/W			0.48	0.62	0.72	0.77	0.94	1.12	1.20								



Accessories for TF3.5F (pre-assembled RSIR start e	Figure	Code number	
Starting relay (protector incl.		117U4122	
Protector 3/4"	Texas Instruments	a2	MRP57JK-6
Protector 3/4"	Electrica		T 0727/06
Cover		b	117U1021
Cord relief		d	117U0349

Test conditions	ASHRAE LBP	EN 12900/ CECOMAF
Condensing temp.	130°F	131°F
Ambient temp.	90°F	90°F
Suction gas temp.	90°F	90°F
Liquid temperature	90°F	131°F

Mounting accessories		Code number
Bolt joint for one comp.	Ø: 5/8 in.	118-1917
Bolt joint in quantities	Ø: 5/8 in.	118-1918
Snap-on in quantities	Ø: 5/8 in.	118-1919

Secop accepts no responsibility for possible errors in catalogs, brochures, and other printed material. Secop reserves the right to alter its products without notice. This also applies to products already on order provided that such alterations can be made without subsequential changes being necessary to specifications already agreed. All trademarks in this material are the property of the respective companies. Secop and the Secop logotype are trademarks of Secop GmbH. All rights reserved. www.secop.com